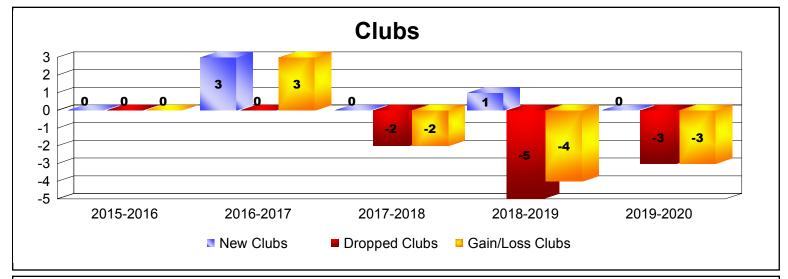
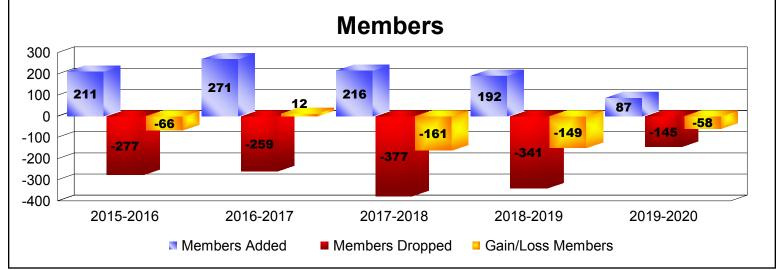
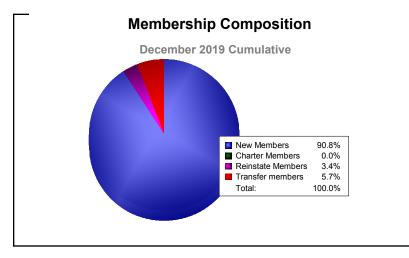
District 43 Y

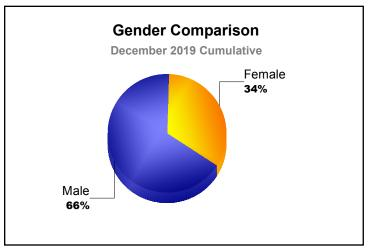
As of December 2019 Cumulative

Year	New Clubs	Dropped Clubs	Gain/ Loss Clubs	New Members	Charter Members	Reinstate Members	Transfer Members	Total Member Added	Total Members Dropped	Gain/ Loss Members
2015-2016	0	0	0	188	0	15	8	211	-277	-66
2016-2017	3	0	3	175	78	8	10	271	-259	12
2017-2018	0	-2	-2	179	0	29	8	216	-377	-161
2018-2019	1	-5	-4	152	21	17	2	192	-341	-149
2019-2020	0	-3	-3	79	0	3	5	87	-145	-58
Average	1	-2	-1	155	20	14	7	195	-280	-84









MBR0065 Page 1 of 1 1/6/2020 4:36:14AM